

Oddo BHF Active Small Cap

Template periodic disclosure for the financial products referred to in Article 8, paragraphs 1, 2 and 2a, of Regulation (EU) 2019/2088 and Article 6, first paragraph, of Regulation (EU) 2020/852

Product name: ODDO BHF Active Small Cap Legal entity identifier: 969500LOWA7AB7MPC981

## Environmental and/or social characteristics

#### Sustainable investment

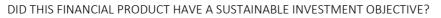
means an investment in an economic activity that contributes to an environmental or social objective, provided that the investment does not significantly harm any environmental or social objective and that the investee companies follow good governance practices.

The **EU Taxonomy** is a classification system laid down in Regulation (EU) 2020/852, establishing a list of **environmentally sustainable economic activities**. That Regulation does not establish a list of socially sustainable economic activities. Sustainable investments with an environmental objective might be aligned with the Taxonomy or not.

Sustainability indicators measure how the

environmental and social

characteristics promoted by the product were attained.



●● □ Yes	●● 🗵 No
<ul> <li>It made sustainable investments with an environmental objective:         <ul> <li>in economic activities that qualify as environmentally sustainable under the EU Taxonomy</li> <li>in economic activities that do not qualify as environmentally sustainable under the EU Taxonomy</li> <li>It made sustainable investments with a social objective:</li> </ul> </li> </ul>	<ul> <li>It promoted Environmental/Social characteristics (E/S) and while it did not have as its objective a sustainable investment, it had a proportion of 28.1% of sustainable investments</li> <li>with an environmental objective in economic activities that qualify as environmentally sustainable under the EU Taxonomy</li> <li>with an environmental objective in economic activities that do not qualify as environmentally sustainable under the EU Taxonomy</li> <li>with a social objective</li> </ul>
	<ul> <li>It promoted E/S characteristics, but did not make any sustainable investments.</li> </ul>



### TO WHAT EXTENT WERE THE ENVIRONMENTAL AND/OR SOCIAL CHARACTERISTICS PROMOTED BY THIS FINANCIAL PRODUCT MET?

During the period covered by this report, the Fund complied with its environmental and social characteristics via the following action:

- Application of the ODDO BHF Asset Management exclusion policy (coal, UNGC list, unconventional oil and gas, controversial weapons, tobacco, loss of biodiversity, and the production of fossil fuels in the Arctic) as well as other Fund-specific exclusions.
- Consideration of ESG ratings as described in the Fund prospectus (investment strategy) and ESG data from external providers.
- Application of the Fund Manager's voting policy if the Fund meets its requirements.
- Dialogue and engagement in line with the Fund Manager's dialogue and engagement policy.
- Consideration of principal adverse impacts (PAIs) in accordance with the Fund Manager's policy regarding Article 4 of the SFDR.
- Application of the Fund Manager's approach to the "do no significant harm" principle for investments considered to be sustainable.

This Fund's consideration of PAIs is based on negative screening for three PAIs (7, 10 and 14), and on ESG ratings, dialogue, engagement and voting for the other PAIs, as described in the PAI policy that is available in the regulatory information section of the ODDO BHF Asset Management website.



#### HOW DID THE SUSTAINABILITY INDICATORS PERFORM?

	31/03/2023		
	Fund	Coverage	
Internal ESG rating*	3.5	100.0	
Average E rating	2.9	100.0	
Average S rating	3.4	100.0	
Average G rating	3.6	100.0	
Weighted carbon intensity (tCO₂e/€m revenue)	143.2	100.0	
Sustainable investments (%)	28.1	98.4	
Taxonomy-aligned investments (%)	0.0	0.0	
Fossil fuel exposure (%)**	0.0	0.0	
Carbon solutions exposure, green share (%)***	34.1	34.6	

\* 1 is the rating with the highest risk and 5 is the best rating.

\*\* Percentage of revenue generated from the use of fossil fuels, based on the MSCI coverage ratio at portfolio level. \*\*\* Percentage of revenue generated by the use of zero carbon solutions (renewable energy, sustainable transport, etc.), based on the MSCI coverage ratio at portfolio level.

#### ... AND COMPARED TO PREVIOUS PERIODS?

The information was published for the first time this year.

### WHAT WERE THE OBJECTIVES OF THE SUSTAINABLE INVESTMENTS THAT THE FINANCIAL PRODUCT PARTIALLY MADE AND HOW DID THE SUSTAINABLE INVESTMENTS CONTRIBUTE TO SUCH OBJECTIVES?

The sustainable investments pursued the following goals:

1. EU Taxonomy: contribution to climate change adaptation and mitigation, and to the other four environmental objectives of the EU Taxonomy. This contribution is measured by the sum of Taxonomy-aligned revenue for each of the portfolio's investments, according to its weighting and based on data published by investee companies. MSCI research may be used in the absence of data published by investee companies.

2. Environment: contribution to the environmental impact as defined by MSCI ESG Research, and its "sustainability impact" field in relation to environmental objectives. The following categories are concerned: alternative energy, energy efficiency, eco-construction, sustainable water, pollution prevention and control, sustainable farming.

The Fund held 28.1% sustainable investments and 0.0% Taxonomy-aligned investments at the end of the financial year (the Taxonomy objective was introduced on 1 January 2023). The Fund respected its sustainable investment objective by a commitment to hold at least 10% of sustainable investments and 0.0% of Taxonomy-aligned investments.

The investments were sustainable in that they contributed to the development of green business activities based on revenue: low-carbon energy, energy efficiency, eco-construction, sustainable use of water, pollution prevention and control, and sustainable farming. Although these economic activities are covered by the EU Taxonomy, a lack of data prevents us from demonstrating their Taxonomy-alignment. These investments are therefore classed as sustainable in the "Other environmental" category.

are the most significant negative impacts of investment decisions on sustainability factors relating to environmental, social and employee matters, respect for human

rights, anti-corruption and

anti-bribery matters.

Principal adverse impacts



### HOW DID THE SUSTAINABLE INVESTMENTS THAT THE FINANCIAL PRODUCT PARTIALLY MADE NOT CAUSE SIGNIFICANT HARM TO ANY ENVIRONMENTAL OR SOCIAL SUSTAINABLE INVESTMENT OBJECTIVE?

This principle, as applied to the Fund's sustainable investment objective, was checked through a 3-stage approach:

- 1. Companies subject to serious environmental, social or governance controversies are not considered to be sustainable.
- 2. Companies covered by the ODDO BHF Asset Management exclusion policy (anti-personnel mines, cluster bombs, chemical weapons and biological weapons) are not considered to be sustainable and may not be invested in by the Fund.
- 3. Companies exposed to controversial weapons and/or breaching the principles of the UN Global Compact are not considered to be sustainable and may not be invested in by the Fund.

Our monitoring teams are tasked with checking that the Fund's sustainable investments follow our approach on the do no significant harm principle and may therefore be considered sustainable investments at Fund level. Our approach is based on controversies as well as (pre-trade) exclusions.

#### HOW WERE THE INDICATORS FOR ADVERSE IMPACTS ON SUSTAINABILITY FACTORS TAKEN INTO ACCOUNT?

We consider all PAIs provided that we have enough data on them. This Fund's consideration of PAIs is based on negative screening for three PAIs (7, 10 and 14), and on ESG ratings, dialogue, engagement and voting for the other PAIs, as described in the PAI policy that is available in the regulatory information section of the ODDO BHF Asset Management website.

Their consideration is based on exclusion lists (coal, UNGC list, unconventional oil and gas, controversial weapons, tobacco, loss of biodiversity, and the production of fossil fuels in the Arctic), and the use of ESG ratings, dialogue, voting and engagement. They may result from published data or, to a lesser extent, estimates.

### WERE SUSTAINABLE INVESTMENTS ALIGNED WITH THE OECD GUIDELINES FOR MULTINATIONAL ENTERPRISES AND THE UN GUIDING PRINCIPLES ON BUSINESS AND HUMAN RIGHTS? DETAILED DESCRIPTION:

Although the Fund does not have sustainable investment as its objective, 28.1% of its investments were sustainable, whereas the minimum proportion indicated in the pre-contractual appendix was 10%. The Fund Manager ensures that the Fund's sustainable investments are aligned by applying its exclusion list based on the UN Global Compact (UNGC), as indicated in the Fund Manager's exclusion policy. The UN Guiding Principles on Business and Human Rights and the OECD Guidelines for Multinational Enterprises are considered in the internal or external ESG rating methodology (MSCI ESG Research) used by the Fund, as indicated in the pre-contractual disclosures.

The EU Taxonomy sets out a "do not significant harm" principle by which Taxonomy-aligned investments should not significantly harm EU Taxonomy objectives and is accompanied by specific EU criteria.

The "do no significant harm" principle applies only to those investments underlying the financial product that take into account the EU criteria for environmentally sustainable economic activities. The other underlying investments do not take into account EU criteria on environmentally sustainable economic activities.



# **R**

## HOW DID THIS FINANCIAL PRODUCT CONSIDER PRINCIPAL ADVERSE IMPACTS ON SUSTAINABILITY FACTORS?

The financial product considered principal adverse impacts through exclusions based on pre-trade and post-trade checks, dialogue, engagement and ESG analyses.

This Fund's consideration of Principal Adverse Impacts is based on negative screening for three PAIs (biodiversity, breaches of the principles of the UN Global Compact and OECD Guidelines for Multinational Enterprises, and exposure to controversial weapons (anti-personnel mines, cluster bombs, chemical weapons and biological weapons)) and on ESG ratings, dialogue, engagement and voting for the other PAIs, as described in the PAI policy that is available in the regulatory information section of the ODDO BHF Asset Management website.



### WHAT WERE THE TOP INVESTMENTS OF THIS FINANCIAL PRODUCT?

The list includes the investments constituting the greatest proportion of investments of the financial product during the reference period: Reference financial year

Largest investments	Sector	% of	. Country	
	Sector	assets*	country	
Gerresheimer AG	Health care	2.57%	Germany	
Barco NV	IT	2.54%	Belgium	
MLP SE	Finance	2.40%	Germany	
lpsos	Communication services	2.31%	France	
Kontron AG	IT	2.31%	Austria	
Majorel Gr Luxembourg SA	IT	2.30%	Luxembourg	
Sesa SpA	IT	2.29%	Italy	
Mersen	Industrials	2.27%	France	
Uniphar Plc	Health care	2.18%	Ireland	
Virbac SA	Health care	2.16%	France	
Uponor Oyj	Industrials	2.13%	Finland	
Jenoptik AG	IT	2.12%	Germany	
Befesa Sa	Industrials	2.11%	Luxembourg	
Norway Royal Salmon ASA	Consumer staples	2.01%	Norway	
Viscofan SA	Consumer staples	2.00%	Spain	

\*Calculation method: Average of investments based on four inventories covering the reference financial year (not used: 3-month rolling.)



### WHAT WAS THE SHARE OF SUSTAINABILITY-RELATED INVESTMENTS?

The breakdown can be viewed in the itemised table below.

#### WHAT WAS THE ASSET ALLOCATION?

#### Asset allocation describes the share of investments in specific assets.

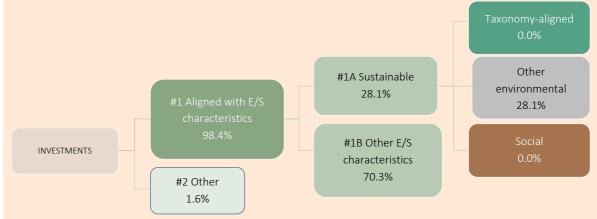
Taxonomy-aligned activities are expressed as a share of:

 - turnover reflecting the share of revenue from green activities of investee companies.

capital expenditure

(CapEx) showing the green investments made by investee companies, e.g. for a transition to a green economy.

operational expenditure
 (OpEx) reflecting green
 operational activities of
 investee companies.



**#1** Aligned with E/S characteristics includes the investments of the financial product used to attain the environmental or social characteristics promoted by the financial product.

**#2** Other includes the remaining investments of the financial product which are neither aligned with the environmental or social characteristics, nor are qualified as sustainable investments.

#### **#1 Aligned with E/S characteristics** covers:

- The sub-category #1A Sustainable covers sustainable investments with environmental or social objectives;
- The sub-category **#1B Other E/S characteristics** covers investments aligned with the environmental or social characteristics that do not qualify as sustainable investments.

#2 Other investments include 1.6% cash and 0.0% derivatives.

### IN WHICH ECONOMIC SECTORS WERE THE INVESTMENTS MADE?

Sectors	% of assets*	
Industrials	28.6%	
IT	25.5%	
Health care	14.1%	
Materials	6.6%	
Consumer staples	6.4%	
Communication services	4.8%	
Finance	4.7%	
Consumer discretionary	3.5%	
Energy**	2.5%	
Utilities	1.6%	

\*at 31/03/2023

\*\* At 31/03/2023, the Fund's total exposure to fossil fuels was 0.0% with coverage of 0.0%.





## TO WHAT EXTENT WERE SUSTAINABLE INVESTMENTS WITH AN ENVIRONMENTAL OBJECTIVE ALIGNED WITH THE EU TAXONOMY?

Based on data from investee companies and the Fund Manager's data provider (MSCI), Taxonomy-aligned investments amounted to 0.0% at the end of the financial year if we include sovereign, supranational and central bank bonds, and 0.0% if we exclude these securities.

These investments' compliance with the requirements of Article 3 of Regulation (EU) 2020/852 was not checked by any auditor or third party.

### DID THE FINANCIAL PRODUCT INVEST IN FOSSIL GAS AND/OR NUCLEAR ENERGY RELATED ACTIVITIES COMPLYING WITH THE EU TAXONOMY?<sup>1</sup>

□ In nuclear

□ Yes

To comply with the EU

Taxonomy, the criteria for **fossil gas** includes limitations

on emissions and switching to fully renewable power or

low-carbon fuels by the end of 2035. For **nuclear energy**,

Enabling activities directly enable other activities to

environmental objective.

activities for which lowcarbon alternatives are not yet available and among

others have greenhouse gas

make a substantial

contribution to an

emission levels corresponding to the best

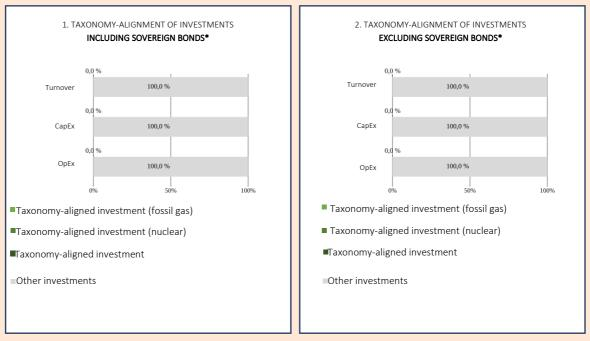
performance

the criteria include comprehensive safety and waste management rules.

□ In fossil gas

🛛 No

The graphs below show in green the percentage of investments that were aligned with the EU Taxonomy. As there is no appropriate methodology to determine the Taxonomy-alignment of sovereign bonds\*, the first graph shows the Taxonomy-alignment in relation to all the investments of the financial product including sovereign bonds, while the second graph shows Taxonomy-alignment solely in relation to the investments of the financial product other than sovereign bonds.



\*For the purpose of these graphs, "sovereign bonds" consist of all sovereign exposures.

#### WHAT WAS THE SHARE OF INVESTMENTS MADE IN TRANSITIONAL AND ENABLING ACTIVITIES?

The share of investments made in transitional and enabling activities was 0%.

### HOW DID THE PERCENTAGE OF INVESTMENTS ALIGNED WITH THE EU TAXONOMY COMPARE WITH PREVIOUS REFERENCE PERIODS?

Not applicable.

<sup>&</sup>lt;sup>1</sup> Fossil gas and/or nuclear related activities will only comply with the EU Taxonomy where they contribute to limiting climate change ("climate change mitigation") and do no significant harm to any EU Taxonomy objective – see explanatory note in the left hand margin. The full criteria for fossil gas and nuclear energy economic activities that comply with the EU Taxonomy are laid down in Commission Delegated Regulation (EU) 2022/1214.





Are sustainable investments with an environmental objective that **do not take into account the criteria** for environmentally sustainable economic activities under Regulation (EU) 2020/852.

### WHAT WAS THE SHARE OF SUSTAINABLE INVESTMENTS WITH AN ENVIRONMENTAL OBJECTIVE THAT WERE NOT ALIGNED WITH THE EU TAXONOMY?

The share of sustainable investments with an environmental objective that were not aligned with the EU Taxonomy was: 28.1%.

This investment did not report Taxonomy-aligned data for the financial year due to a lack of data, and because such measurement was only introduced for this sub-fund in 2023.



### WHAT WAS THE SHARE OF SOCIALLY SUSTAINABLE INVESTMENTS?

There were no socially sustainable investments.



## WHAT INVESTMENTS WERE INCLUDED UNDER "OTHER", WHAT WAS THEIR PURPOSE AND WERE THERE ANY MINIMUM ENVIRONMENTAL OR SOCIAL SAFEGUARDS?

Investments included in "#2 Other" are cash, derivatives and other secondary assets used to ensure optimal management of the portfolio.

The minimum safeguards for investments without an ESG rating are maintained by applying the ODDO BHF Asset Management exclusion policy and/or Fund-specific exclusions.

Given the role of these derivatives, we consider that they had no adverse impact on the Fund's ability to pursue its environmental and social characteristics.



## WHAT ACTIONS WERE TAKEN TO MEET THE ENVIRONMENTAL AND/OR SOCIAL CHARACTERISTICS DURING THE REFERENCE PERIOD?

The Fund Manager applied its active shareholder strategy in the following ways:

- 1. Vote at annual general meetings if the Fund meets the requirements of the Fund Manager's voting policy.
- 2. Dialogue with companies.
- 3. Engagement with companies in line with the Fund Manager's engagement policy.
- 4. Application of the ODDO BHF Asset Management exclusion policy as well as other Fund-specific exclusions.
- 5. Consideration of PAIs in accordance with the Fund Manager's PAI policy.





## HOW DID THIS FINANCIAL PRODUCT PERFORM COMPARED WITH THE REFERENCE BENCHMARK?

Please refer to the table below for an overview of performance.

**Reference benchmarks** are indexes to measure whether the financial product attains the sustainable investment objective.

#### HOW DID THE REFERENCE BENCHMARK DIFFER FROM A BROAD MARKET INDEX?

The Fund tracks the MSCI Europe Small Cap Hedged Euro (NR) benchmark. This is a broad market index whose composition and method of calculation do not necessarily reflect the ESG characteristics promoted by the Fund.

# HOW DID THIS FINANCIAL PRODUCT PERFORM WITH REGARD TO THE SUSTAINABILITY INDICATORS TO DETERMINE THE ALIGNMENT OF THE REFERENCE BENCHMARK WITH THE ENVIRONMENTAL OR SOCIAL CHARACTERISTICS PROMOTED?

The reference benchmarks are not aligned with the environmental or social characteristics promoted by the Fund, so may contain companies excluded by the Fund Manager. Also, these reference benchmarks are not drawn up on the basis of environmental or social factors.

### HOW DID THIS FINANCIAL PRODUCT PERFORM COMPARED WITH THE REFERENCE BENCHMARK?

Not applicable

#### HOW DID THIS FINANCIAL PRODUCT PERFORM COMPARED WITH THE BROAD MARKET INDEX?

Please refer to the table below for an overview of performance.

	31/03/2023			
	Fund	Coverage	Index	Coverage
Internal ESG rating	3.5	100.0	3.3	71.9
Average E rating	2.9	100.0	2.8	71.9
Average S rating	3.4	100.0	3.1	71.9
Average G rating	3.6	100.0	3.6	71.9
Weighted carbon intensity (tCO₂e/€m revenue)	143.2	100.0	142.7	100.0
Fossil fuel exposure (%)	0.0	0.0	1.5	1.5
Carbon solutions exposure, green share (%)	34.1	34.6	34.8	34.8